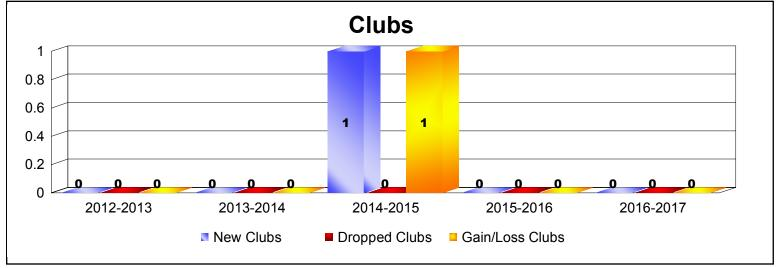
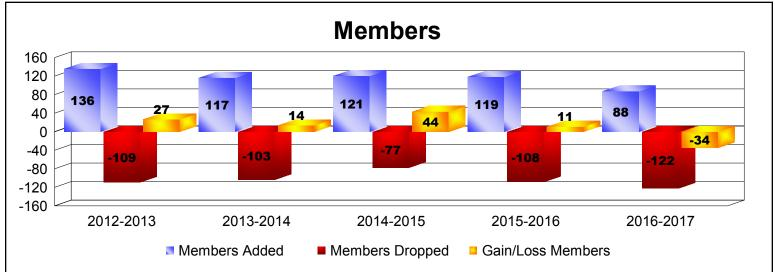
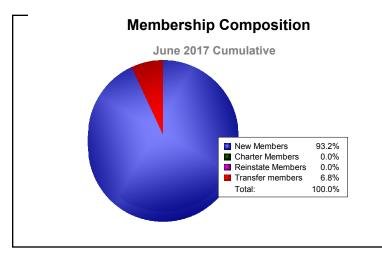
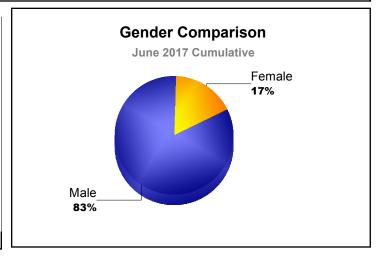
District 111RN As of June 2017 Cumulative

Year	New Clubs	Dropped Clubs	Gain/ Loss Clubs	New Members	Charter Members	Reinstate Members	Transfer Members	Total Member Added	Total Members Dropped	Gain/ Loss Members
2012-2013	0	0	0	125	4	0	7	136	-109	27
2013-2014	0	0	0	112	0	1	4	117	-103	14
2014-2015	1	0	1	94	22	0	5	121	-77	44
2015-2016	0	0	0	108	0	0	11	119	-108	11
2016-2017	0	0	0	82	0	0	6	88	-122	-34
Average	0	0	0	104	5	0	7	116	-104	12









MBR0065 Page 1 of 1 7/21/2017 12:51:19PM